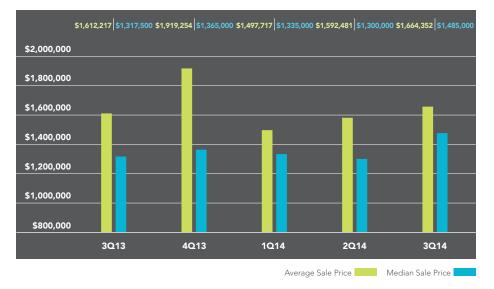
THIRD QUARTER 2014 Connecticut Single-Family Sales Report



DARIEN

The average price of a single-family home rose 3% in Darien over the past year to \$1,664,352. The median price of \$1,485,000 was 13% higher than during the third quarter of 2013. There were 8% fewer transactions than a year ago in Darien, even though homes spent 20% less time on the market.

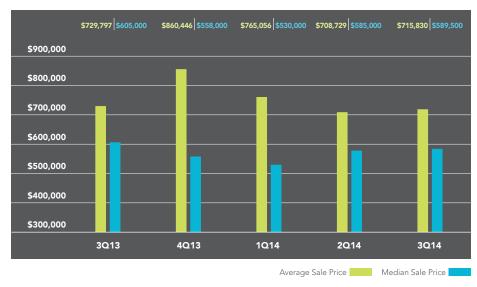
AVERAGE AND MEDIAN SALE PRICE



	Number of Sales	Days on Market
3Q14	99	107
2014	77	121
1Q14	38	116
4Q13	51	134
3Q13	108	133

FAIRFIELD

Both the average and median prices fell in Fairfield compared to 2013's third quarter. At \$715,830, the average price was 2% lower, while the median dipped 3% to \$589,500. The 200 closings reported were a 26% decline from a year ago, the largest sales decline of any town in our report.



	Number of Sales	Days on Market
3014	200	99
2014	215	95
1014	101	110
4013	157	113
3Q13	269	94

G R E E N W I C H

Sales prices averaged \$2,408,221 in Greenwich during the third quarter, a 7% improvement over last year. The median price of \$1,750,000 was 2% higher than the third quarter of 2013. Sales fell from 190 a year ago to 185, a 3% decline. Houses sold in Greenwich during the third quarter spent an average of 139 days on the market, 29% less time than a year ago.

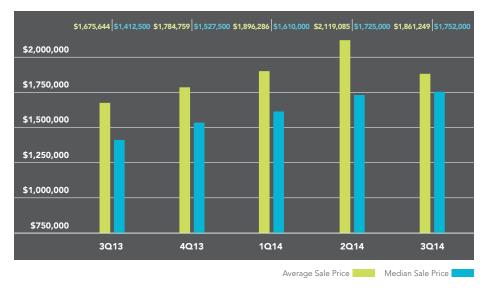
AVERAGE AND MEDIAN SALE PRICE



	Number of Sales	Days on Market
3Q14	185	139
2014	173	158
1Q14	97	174
4Q13	107	244
3Q13	190	196

NEW CANAAN

Houses in New Canaan sold for an average of \$1,861,249, 11% more than in 2013's third quarter. The median price jumped 24% during this time to \$1,752,000. The number of New Canaan sales fell 18% compared to a year ago, to 81.



	Number of Sales	Days on Market
3Q14	81	153
2014	72	164
1014	35	208
4Q13	54	167
3Q13	99	169

NORWALK

Norwalk saw a 4% decline in its average price over the past year, to \$559,152. The median price of \$450,000 during the quarter was 3% lower than a year ago. The number of sales was 1% higher than 2013's third quarter, making Norwalk the only town in our report to see an increase in sales over the past year.

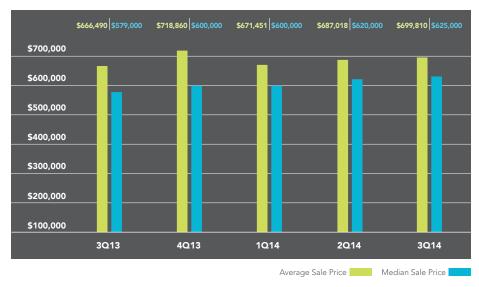
AVERAGE AND MEDIAN SALE PRICE



	Number of Sales	Days on Market
3Q14	171	91
2014	170	98
1014	99	107
4Q13	140	112
3Q13	170	105

STAMFORD

Stamford home prices averaged \$699,810, 5% more than in the third quarter of 2013. Over the same period, the median price rose 8% to \$625,000. The number of sales fell from 219 a year ago to 199, a 9% decrease.

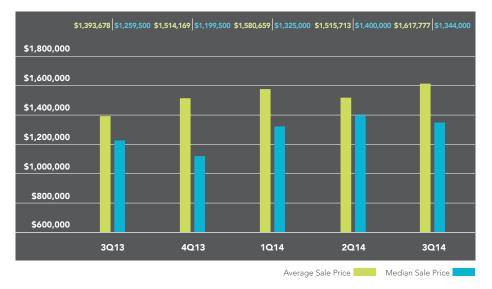


	Number of Sales	Days on Market
3014	199	82
2014	167	104
1014	91	124
4013	163	99
3Q13	219	85

W E S T P O R T

The average price reached \$1,617,777 in Westport in the third quarter, a 16% improvement from a year ago. This marked the largest increase in average price for any town in our report. While prices were higher in Westport over the past year, the number of sales fell 20% to 119.

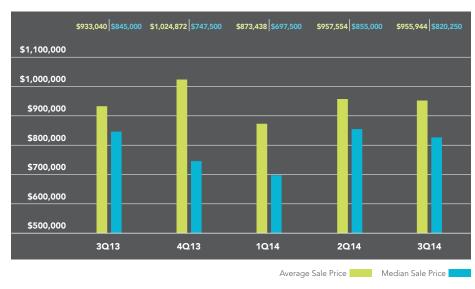
AVERAGE AND MEDIAN SALE PRICE



	Number of Sales	Days on Market
3014	119	99
2014	105	104
1014	62	108
4013	103	111
3Q13	148	84

WILTON

Prices were mixed in Wilton compared to 2013's third quarter, with the average price rising 2% and the median falling by 3%. The 72 sales reported during the quarter were 12% less than a year ago, even though homes spent 18% less time on the market.



	Number of Sales	Days on Market
3Q14	72	97
2014	73	119
1014	34	168
4Q13	52	137
3Q13	82	118



Darien 671 Boston Post Road Darien, CT 06820 203.655.1418

New Canaan 183 Elm Street New Canaan, CT 06840 203.966.7800

Park Avenue 499 Park Avenue New York, NY 10022 212.734.0010

SoHo 451 West Broadway New York, NY 10012 212.381.4200

Park Slope 244 Fifth Avenue Brooklyn, NY 11215 718.622.9300

Riverdale 3531 Johnson Avenue Riverdale, NY 10463 718.878.1700

East Hampton 3 North Main Street East Hampton, NY 11937 631.324.6100

Commercial Sales 770 Lexington Avenue New York, NY 10065 212.381.3208 Westport 379 Post Road East Westport, CT 06880 203.221.0666

Wilton 21 River Road Wilton, CT 06897 203.762.8118

East Side 770 Lexington Avenue New York, NY 10065 212.317.7800

Harlem 2169 Frederick Douglass Boulevard New York, NY 10026 212.381.2570

Brooklyn Heights 150 Montague Street Brooklyn, NY 11201 718.613.2000

Riverdale Mosholu 5626 Mosholu Avenue Riverdale, NY 10471 718.549.4116

Southampton 31 Main Street Southampton, NY 11968 631.283.2883 Rowayton 140 Rowayton Avenue Rowayton, CT 06853 203.655.1418

Stamford 1099 High Ridge Road Stamford, CT 06905 203.329.8801

West Side 408 Columbus Avenue New York, NY 10024 212.769.3000

Washington Heights 819 West 187th Street New York, NY 10033 212.928.3805

Boerum Hill 495 Atlantic Avenue Brooklyn, NY 11217 718.613.2090

Metro New Jersey 200 Washington Street Hoboken, NJ 07030 201.478.6700

Global Services 770 Lexington Avenue New York, NY 10065 800.765.2692 x6521 Greenwich 56 Mason Street Greenwich, CT 06830 203.869.8100

75 Holly Hill Lane, Suite 100 Greenwich, CT 06830 203.869.8100

Village 831 Broadway New York, NY 10003 212.253.6500

Park Slope 76 Seventh Avenue Brooklyn, NY 11201 718.399.2222

Cobble Hill 162 Court Street Brooklyn, NY 11201 718.613.2020

Bedford Stuyvesant 316 Stuyvesant Avenue Brooklyn, NY 11233 718.613.2800

Hudson Valley 526 Warren Street Hudson, NY 12534 518.828.0181

Development Marketing 445 Park Avenue New York, NY 10022 212.253.9300

Prepared by Gregory Heym, Chief Economist, Halstead Property Data is sourced from the Greater Fairfield County CMLS, Darien MLS, Greenwich MLS and New Canaan MLS.

Cover Property: Web# 99081087

Visit halstead.com for access to all of our reports, listings, neighborhood information and more.

©2014 by Halstead Property Connecticut, LLC; Halstead Property Connecticut, LLC. All Rights Reserved. This information may not be copied, commercially used or distributed without Halstead Property's prior consent. While information is believed true, no guaranty is made of accuracy.

We are pledged to the letter and spirit of U.S. policy for the achievement of equal housing opportunity throughout the Nation. We encourage and support an affirmative advertising and marketing program in which there are no barriers to obtaining housing because of race, color, religion, sex, handicap, familial status or national origin.

